Balcony Typology and Energy performance in Residential Buildings

Elahe Mirabi, Nazanin Nasrollahi

Abstract— Buildings and its surrounding environment contribute to producing greenhouse gases associated with more pollution and creation of urban heat island. Residential buildings have a major part in energy consumption, resulting in wasting natural and renewable energy.

For this reason, optimizing the energy usage for housing is vital. The most critical part of a building is the envelope because it influences the energy consumption due to its exposure to the surrounding environment. Many elements of building facades have considerable thermal performance such as balcony. In the meantime, there are few studies concerning the balcony as an important passive element in modern buildings. Therefore, this paper aims to investigate the significant parameters in forming the optimal design for balcony and suggest the best model with regards to reducing energy consumption. The research process is carried out in three stages: desk research, analysis of prevalent balconies in Tehran, and simulation of different parameters of balcony using Energy Plus software. The simulation results reveal that the best balcony pattern to reduce energy consumption in Tehran is the south-ward, rectangular, west-enclosed, protrusive and with porous partition (vertical dividers). The most influential factor is the balcony type. The simulations show that protrusive balconies could reduce energy consumption up to 60% in comparison to reentrant balconies.

Index Terms— Balcony, Energy Consumption, Energy Plus, Energy Performance.

I. INTRODUCTION

Buildings account for a large portion of the total energy consumption rather than other sectors in many advanced countries [1-3], consuming approximately 40% of total primary energy and producing more than one-third of carbon dioxide emissions [4-6]. This is mainly due to the tendency to use HVAC [7-12] which emit more than 30% of the released carbon dioxide [13, 14]. In regards to the climate change such as global warming, there is a concern about the use of fossil fuels due to the direct relationship between energy consumption and carbon emissions [15]. The aforementioned statement can be justified since the buildings account for almost 70% of the total energy in the world [16]. The energy consumption is mainly due to the HVAC systems.

A large portion of the energy savings can be attained through applying a wide range of temperature fluctuations in the interior spaces [17] through which some studies have been conducted to enhance the energy efficiency of the buildings [18-32], especially using effective design in the external walls of the buildings [33-39]. In addition, the energy consumption reduction of the buildings in different climates on the urban surfaces (intersection between urban canyons and buildings) has gained wide acceptance both in academia and practitioner

Elahe Mirabi, Department of architecture, Ilam University, Ilam, Iran, 09383476758.

Nazanin Nasrollahi, Department of architecture, Ilam University, Ilam, Iran, 09383476758

world [40-45]. This affects the modern design of the building's facades [46,47]; knowing of the passive methods, less cooling loads and thus less energy consumption can be achieved with using no air conditioning [47].

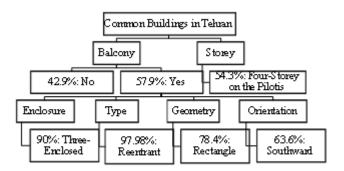
Along with the vertical growth of towns and buildings, the use of the courtyard has been replaced with the modern balconies. In this regard, balconies play the significant role in providing thermal comfort and reducing the energy consumption of the buildings because they have the potential to provide a cover to protect the buildings against the wind and reduce the pressure and suction in most areas of the building's surface by creating pressure fluctuations on the walls [48], subsequently yields in enrichment of air conditioning [49]. Balconies help directing and allowing inflow in order to change the natural ventilation indoors [50-57]. By shadowing the solar radiation and storing electricity, with a transparent glass window, the highest storage percentage of 12.3% in A/C consumption was provided by balconies [58]. Therefore, if the balcony's parameters are properly designed, in addition to better safety of building against wind pressures, it also can simultaneously reduce the energy consumption through providing thermal and ventilation comfort. However, no comprehensive research has been carried out on the effects of balconies properties on energy consumption. In this study, we have tried to examine the effect of different balcony parameters on the energy consumption of the buildings.

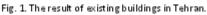
II. RESEARCH METHOD

For this study Tehran has been selected, which is coordinated at $35.7117^{\circ}N \& 51.4070^{\circ}E$ [59]. The climate in Tehran is warm and dry in summer, with a maximum temperature of 42.6 ° C and is moderate and cold in winter with a minimum temperature of -10 °C. Relative humidity is 41% as an average and with a minimum of 28% and a maximum of 56% [60].

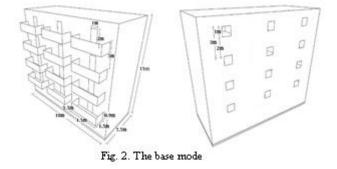
Initially, 1140 buildings are investigated and a basic model will be provided based on the typical buildings in Tehran. In this study, Energy Plus software [61], version 6.2.8 has been utilized for the thermal simulation, calculating cooling and heating loads. Simulation process is as TABLE 1. In order to achieve the optimal typology of balcony, in every step, the most efficient parameter will be selected for the next step. It is worth to note that all the simulated dimensions, sizes and shapes are based on the common balconies and building codes in Tehran.

In order to obtain a base model using field surveys in Tehran, a total of 1140 buildings have been investigated. In this survey, the number of building stories, balcony-contained buildings and balcony parameters like orientation, geometry, type and enclosure have been examined. Fig. 1 shows the results of field studies.





According to the results of examining the available samples in Tehran as well as the models used in various papers [51,62,63], a four-story building base model with dimensions of 18 meters in length, 7.5 meters in width and 15 meters in height, having three residential units at each story measuring 7.5*6*3m, each unit with a rectangular balcony southward with a length of 4.5 meters and a depth of 1.5m has been chosen. The windows of the balconies are aligned with the axis of each unit and a 1*2m opening has been placed in the axis. The dimensions of the window on the opposite side are 1*1m with 1meter high from the floor (Fig. 2).



III. SIMULATIONS AND DISCUSSION OF RESULTS

A. The result of the first-phase simulations

• Step 1: Balcony orientations in the base model is simulated in four main directions: south, north, east and west, northeast, northwest, southeast, and southwest. According to the Fig. 3, the lowest energy consumption with 317.9 kwh per $1m^2$ is allocated to the southward balcony and this orientation is selected for next simulations.

Simulation	Parameter analysed				
Phase 1	Step1:geographicaldirectionsofbalcony:eightgeographical directionsStep2:Geometry ofbalcony:rectangle,curvedandtrapezium)Step3:Enclosureofbalcony:one-side(1),two-sideincludinginwest(2W)oreast(2E)andthree-side(3)enclosureStep4:Type ofbalcony:protrusive(P),reentrant(R))andsemi protrusive-semi reentrant(S)				
	Step5: shading on the fourth floor: consistent with the conditions of the bottom floors balconies Step6: Partition type of balcony: solid(SP), with vertical(V) and horizontal(H) dividers				
Phase 2	Step7: Alterations in the depth of the balcony.				
	Atep8: Changes in the length of the balcony.				
	Step9: Different solidarity ratio of balcony partition.				
	Step10: Changes in depth, length and partition altogether.				

TABLE 1. The process of simulations

• Step 2: The geometries of rectangular, curved, and trapezoidal balconies are simulated towards the south. According to Fig. 4 over the year, the rectangular balcony-model with 317.19 kwh per $1m^2$, encounter a 0.32% and 0.6% reduction in the annual energy consumption in comparison with the curved and trapezoidal balcony-model respectively.

• Step 3: Different balcony enclosures are simulated, including one -side enclosed, two-sides enclosed (east and west edge) and three-sides enclosed. According to Fig. 5, the energy consumption in the model with west-enclosed balcony is lower than the other ones, having 316.8 kwh/m² annually.

• Step 4: Three simulations are accomplished respecting to this issue: re-entrant, protrusive and semi protrusive-semi re-entrant balcony. The energy consumption of the model with a protrusive balcony is much less than the other two models over the year, so that this difference is nearly half as much as the re-entrant balcony. The main reason for this difference is the decrease in ratio of the surface-to-volume in this model compared to the re-entrant balcony-model (Fig. 6).

• Step 5: The impact of the shading on the fourth floor is surveyed. The modelled shading is fully in compliance with the balcony's conditions. Based on the Fig. 7, the annual energy consumption in the model with fourth floor-shading is 317.6 kwh/m^2 , while in the other model is 316.3 kwh/m^2 .

• Step 6: Three models are analysed for the balcony partitions, including fully solid partition, vertical dividers and horizontal dividers. Fig. 8, shows the model containing vertical dividers has less annual energy consumption per square meter in the building, with 302.7 kwh/m², reducing 4.3% and 0.7% of energy consumption than solid partition and horizontal divider, respectively.




Fig. 3. The effect of balcony orientation on energy consumption.




Fig. 4. The effect of balcony geometry on energy consumption.

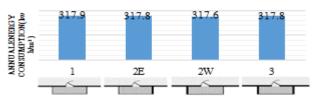


Fig. 5. The effect of balcony enclosure on energy consumption.

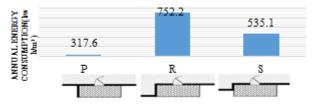
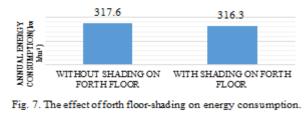


Fig. 6. The effect of balcony type on energy consumption.

International Journal of Engineering and Technical Research (IJETR) ISSN: 2321-0869 (O) 2454-4698 (P) Volume-9, Issue-12, December 2019



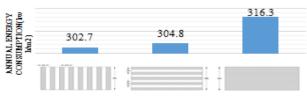


Fig. 8. The effect of partition type on energy consumption

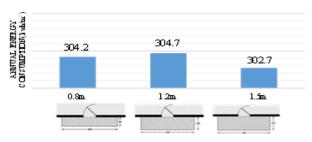


Fig. 9. The effect of depth of the balcony on energy consumption.




Fig.10. The effect of balcony length on energy consumption

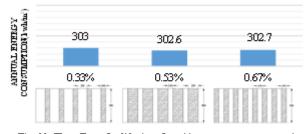


Fig. 11. The effect of solidarity of partition on energy consumption

B. Second-Phase Simulation

The model achieved in the first phase has a rectangular and protrusive balcony southward with west enclosure, accompanied by vertical dividers and the fourth floor-shading similar to balconies conditions. For the second phase, the parameters of the balcony (length, depth, and walls ratio) are altered first independently and then altogether, and their effects on the energy consumption are analysed. The results are listed as follows:

• Step 7: depth of balconies is altered in 0.8, 1.2 and 1.5 meters. According to Fig. 9, the building with 1.5m-depth balconies has a lower annual energy consumption per square meter.

• Step 8: The changes in the balcony's length are simulated including the length of 1 meter, 4.5m, and 6m. According to Fig. 10 in the building, the best conditions among three models go to the 4.5m length balcony. This

model has 0.61% and 0.54% reduction rather the model with 1m length, and 6m-long model.

• Step 9: The ratio of the balcony partition is changed. This value is the ratio of solidarity of the balcony Partition in terms of percentage. The variations are presented in three ways: the balcony partition with 20 cm thickness dividers in 10 cm intervals, 10 cm thickness dividers in 10 cm intervals and 10 cm thickness dividers with 20 cm intervals (67%, 53% and 33%). According to Fig. 11, the best consumption belongs to the partition model with ratio of 53%.

• Step 10: parameters of balcony (length, depth and partition ratio) have been altered altogether. As mentioned, three values are considered for each of them which totally include 27 simulations (TABLE 2). The result shows various dimensions and parameters of balcony do not make considerable change in energy consumption.

IV. CONCLUSION

In this paper, all the qualitative and quantitative parameters related to the balconies in several simulations were examined and their impacts on energy consumption were analysed (Fig. 12). These simulations were carried out in two phases. Orientation, geometry, enclosure and balcony types, the effect of the shading on the fourth floor and the type of balcony partition were simulated in the first phase. All the simulated dimensions, sizes and shapes are based on prevailing balconies, and building codes in Tehran. The purpose of this study is presenting the contributing factors in optimal design of the balcony and achieving its optimal pattern in order to reduce energy consumption. With the obtained analysis from the simulations in the first phase, it was found out that in terms of directions, the southern balcony had the best performance with up to 23% decrease in annual energy consumption. It can be stated that geometry, enclosure, the shading on the fourth floor and partition type had a small impact on annual energy consumption. In the case of the balcony type, the re-entrant balcony had the worst performance in energy consumption and the protrusive balcony had the best performance, decreasing this value by approximately 60%.

TABLE 2. Simulated different balcony parameters and the results .

Model number	Length (m)	Depth (m)	Solidarity ratio	Energy consumption (kwh/m2)
1	1	0.8	0.30	304.6
2	1	0.8	0.50	304.8
3	1	0.8	0.60	305.6
4	1	1.2	0.30	304.7
5	1	1.2	0.50	305.6
6	1	1.2	0.60	304.2
7	1	1.5	0.30	305
8	1	1.5	0.50	304.5
9	1	1.5	0.60	304.1
10	4.5	0.8	0.30	304.4
11	4.5	0.8	0.50	304.2
12	4.5	0.8	0.60	305.5
13	4.5	1.2	0.30	304.9
14	4.5	1.2	0.50	304.7
15	4.5	1.2	0.60	304.6
16	4.5	1.5	0.30	304.3
17	4.5	1.5	0.50	303.8
18	4.5	1.5	0.60	303.6
19	6	0.8	0.30	304
20	6	0.8	0.50	303.9
21	6	0.8	0.60	304.5
22	6	1.2	0.30	303.4
23	6	1.2	0.50	304.1
24	6	1.2	0.60	304
25	6	1.5	0.30	305

Balcony Typology and Energy performance in Residential Buildings

ANNUAL ENERGY CONSUMPTION (khw/m2)

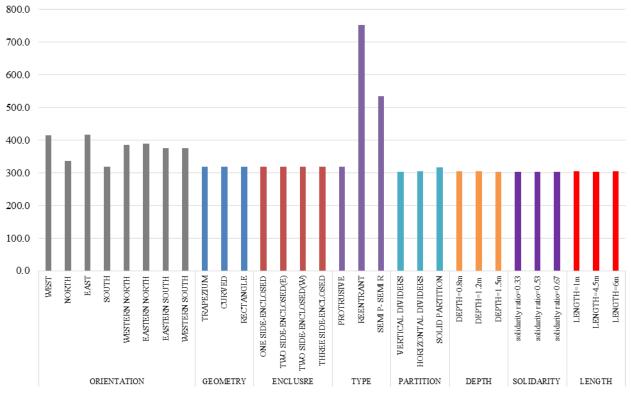


Fig. 12. Comparison of balcony parameters impact on annual energy consumption.

REFERANCE

- L. Pérez-Lombard, J. Ortiz, C. Pout, "A review on buildings energy consumption information," *Energy and buildings*, 40(3), pp. 394-398, Jan 2008.
- [2] D. Fiaschi, R. Bandinelli, and S. Conti, "A case study for energy issues of public buildings and utilities in a small municipality: Investigation of possible improvements and integration with renewables," *Applied energy*, 97, pp. 101-114, Sep 2012.
- [3] K. Amasyali, and N.M. El-Gohary, "A review of data-driven building energy consumption prediction studies,"
- [4] *Renewable and Sustainable Energy Reviews*, 81, pp. 1192-1205, Jan 2018.
- [5] A. Costa, M.M. Keane, J.I. Torrens, and E. Corry, "Building operation and energy performance: Monitoring, analysis and optimisation toolkit," *Applied energy*, 101, pp. 310-316, Jan 2013.
- [6] A. Ahmad, M. Hassan, M. Abdullah, H. Rahman, F. Hussin, H. Abdullah, and R. Saidur, "A review on applications of ANN and SVM for building electrical energy consumption forecasting," *Renewable and Sustainable Energy Reviews*, 33, pp.102-109, May 2014.
- [7] B. Becerik-Gerber, M.K. Siddiqui, I. Brilakis, O. El-Anwar, N, El-Gohary, T. Mahfouz, G.M. Jog, S. Li, A.A. Kandil, "Civil engineering grand challenges: Opportunities for data sensing, information analysis, and knowledge discovery," *Journal of Computing in Civil Engineering*, 28(4), 04014013, Jan 2013.
- [8] K. Chua, S. Chou, W. Yang, and J. Yan, J, "Achieving better energy-efficient air conditioning–a review of technologies and strategies," *Applied energy*, 104, pp 87-104, Apr 2013.
- [9] J.C. Lam, K.K. Wan, and K. Cheung, "An analysis of climatic influences on chiller plant electricity consumption," *Applied energy*, 86(6), pp. 933-940, Jun 2009.
- [10] J.C. Lam, K.K. Wan, S. Wong, and T.N. Lam, "Long-term trends of heat stress and energy use implications in subtropical climates" *Applied energy*, 87(2), pp. 608-612, Feb 2010.
- [11] W. Chung, "Review of building energy-use performance benchmarking methodologies," *Applied energy*, 88(5), pp. 1470-1479, May 2011.
- [12] T.N. Lam, K.K. Wan, S. Wong, and J.C. Lam, "Impact of climate change on commercial sector air conditioning energy consumption in subtropical Hong Kong," Applied energy, 87(7), pp. 2321-2327, Jul 2010.

- [13] M. Frontczak, and P. Wargocki, "Literature survey on how different factors influence human comfort in indoor environments," *Building* and Environment, 46(4), pp. 922-937, Apr 2011.
- [14] R. Yao, B. Li, and K. Steemers, "Energy policy and standard for built environment in China," *Renewable Energy*, 30(13), pp. 1973-1988, Oct 2005.
- [15] J. Wang, Z.J. Zhai, Y. Jing, and C. Zhang, "Influence analysis of building types and climate zones on energetic, economic and environmental performances of BCHP systems," *Applied energy*, 88(9), pp. 3097-3112, Sep 2011.
- [16] H.H. Lean, and R. Smyth, "CO2 emissions, electricity consumption and output in ASEAN," *Applied energy*, 87(6), pp.1858-1864, Jun 2010.
- [17] R.F. Rupp, N.G. Vásquez, and R. Lamberts, "A review of human thermal comfort in the built environment," *Energy and buildings*, 105, pp. 178-205, Oct 2015.
- [18] T. Hoyt, K.H. Lee, H. Zhang, E. Arens, and T. Webster, "Energy savings from extended air temperature set points and reductions in room air mixing," presented at International Conference on Environmental Ergonomics, August 2-7, 2005.
- [19] J.C. Lam, S.C. Hui, "Sensitivity analysis of energy performance of office buildings," *Building and Environment*, 31(1), pp. 27-39, Jan 1996.
- [20] C.E. Ochoa, M.B. Aries, E.J. van Loenen, and J.L. Hensen, "Considerations on design optimization criteria for windows providing low energy consumption and high visual comfort," *Applied energy*, 95, pp. 238-245, Jul 2012.
- [21] Y.V. Perez, I.G. Capeluto, "Climatic considerations in school building design in the hot-humid climate for reducing energy consumption," *Applied energy*, 86(3), pp. 340-348, Mar 2009.
- [22] M. Manfren, N. Aste, R. Moshksar, "Calibration and uncertainty analysis for computer models–a meta-model based approach for integrated building energy simulation," *Applied energy*, 103, pp. 627-641, Mar 2013.
- [23] M. Asif, T. Muneer, and R. Kelley, "Life cycle assessment: A case study of a dwelling home in Scotland," *Building and Environment*, 42(3), pp. 1391-1394, Mar 2007.
- [24] G. Weir, and T. Muneer, "Energy and environmental impact analysis of double-glazed windows," *Energy Conversion and Management*, 39(3-4), pp. 243-256, Feb 1998.

International Journal of Engineering and Technical Research (IJETR) ISSN: 2321-0869 (O) 2454-4698 (P) Volume-9, Issue-12, December 2019

- [25] Y. Nikolaidis, P.A. Pilavachi, A. Chletsis, "Economic evaluation of energy saving measures in a common type of Greek building," *Applied energy*, 86(12), pp. 2550-2559, Dec 2009.
- [26] Y. Huang, J.I. Niu, and T.M Chung, "Study on performance of energy-efficient retrofitting measures on commercial building external walls in cooling-dominant cities," *Applied energy*, 103, pp. 97-108, Mar 2013.
- [27] D. Popescu, S. Bienert, C. Schützenhofer, R. Boazu, ''Impact of energy efficiency measures on the economic value of buildings,'' *Applied energy*, 89(1), pp. 454-463, Jan 2012.
- [28] F.P. Chantrelle, H. Lahmidi, W. Keilholz, M. El Mankibi, and P. Michel, "Development of a multicriteria tool for optimizing the renovation of buildings," *Applied energy*, 88(4), pp. 1386-1394, Apr 2011.
- [29] M. Rahman, M. Rasul, and M.M.K. Khan, "Energy conservation measures in an institutional building in sub-tropical climate in Australia," *Applied energy*, 87(10), pp. 2994-3004, Oct 2010.
- [30] J. Široký, F. Oldewurtel, J. Cigler, and S. Prívara, "Experimental analysis of model predictive control for an energy efficient building heating system," *Applied energy*, 88(9), pp. 3079-3087, Sep 2011.
- [31] V. Marinakis, H. Doukas, C. Karakosta, and J. Psarras, "An integrated system for buildings' energy-efficient automation: Application in the tertiary sector," *Applied energy*, 101, pp. 6-14, Jan 2013.
- [32] F. Oldewurtel, D. Sturzenegger, M. Morari, "Importance of occupancy information for building climate control," *Applied energy*, 101, pp. 521-532, Jan 2013.
- [33] S. Goyal, H.A. Ingley, and P. Barooah, "Occupancy-based zone-climate control for energy-efficient buildings: Complexity vs. performance," *Applied energy*, 106, pp. 209-221, Jun 2013.
- [34] M. Bojic, F. Yik, K. Wan, and J. Burnett, "Influence of envelope and partition characteristics on the space cooling of high-rise residential buildings in Hong Kong," *Building and Environment*, 37(4), pp. 347-355, Apr 2002.
- [35] J. Yu, C. Yang, L. Tian, and D. Liao, "A study on optimum insulation thicknesses of external walls in hot summer and cold winter zone of China," *Applied energy*, 86(11), pp. 2520-2529, Nov 2009.on optimum insulation thicknesses of external walls in hot summer and cold winter zone of China," *Applied energy*, 86(11), pp. 2520-2529, Nov 2009.
- [36] L. Yang, H. Yan, and J.C. Lam, "Thermal comfort and building energy consumption implications-a review," Applied energy, 115, pp. 164-173, Feb 2014.
- [37] N. Daouas, "A study on optimum insulation thickness in walls and energy savings in Tunisian buildings based on analytical calculation of cooling and heating transmission loads," Applied energy, 88(1), pp. 156-164, Jan 2011.
- [38] D. Pan, M. Chan, S. Deng, Z. Lin, "The effects of external wall insulation thickness on annual cooling and heating energy uses under different climates," Applied energy, 97, pp. 313-318, Sep 2012.
- [39] A. Joudi, H. Svedung, M. Cehlin, M. Rönnelid, "Reflective coatings for interior and exterior of buildings and improving thermal performance," Applied energy, 103, pp. 562-570, Mar 2013.
- [40] F. Ascione, N. Bianco, F. de'Rossi, G. Turni, and G.P. Vanoli, "Green roofs in European climates. Are effective solutions for the energy savings in air-conditioning?," Applied energy, 104, pp. 845-859, Apr 2013
- [41] G. Lobaccaro, F. Fiorito, G. Masera, and T. Poli, "District geometry simulation: a study for the optimization of solar façades in urban canopy layers," *Energy Proceedia*, 30, pp. 1163-1172, Jan 2012.
- [42] F. Ali-Toudert, and H. Mayer, "Effects of asymmetry, galleries, overhanging facades and vegetation on thermal comfort in urban street canyons," *Solar Energy*, 81(6), pp. 742-754, June 2007.
- [43] R.H. Crawford, "Life Cycle energy and greenhouse emissions of building construction assemblies: Developing a decision-support tool for building designers," presented at the Sixth Australian Life Cycle Assessment Conference: Sustainability Tools for a New Climate, 2009.
- [44] E. Sharifi, and S. Lehmann, "Comparative analysis of surface urban heat island effect in central Sydney," 2014.
- [45] WDeng, D. Prasad, P. Osmond, and F.T. Li, "Quantifying life cycle energy and carbon footprints of China's residential small district," *College Publishing*, 6(4), pp. 96-111, Nov 2011.
- [46] P. Moonen, T. Defraeye, V. Dorer, B. Blocken, and J. Carmeliet, "Urban Physics: Effect of the micro-climate on comfort, health and energy demand," *Frontiers of Architectural Research*, 1(3), pp. 197-228, Sep 2012.
- [47] H. Radhi, A. Eltrap, and S. Sharples, "Will energy regulations in the

Gulf States make buildings more comfortable–a scoping study of residential buildings," *Applied energy*, 86(12), pp. 2531-2539, Dec 2009.

- [48] T. Gil-Lopez, C. Gimenez-Molina, "Environmental, economic and energy analysis of double glazing with a circulating water chamber in residential buildings," *Applied energy*, 101, pp. 572-581, Jan 2013.
- [49] T. Stathopoulos, and X. Zhu, "Wind pressures on building with appurtenances," *Journal of Wind Engineering and Industrial Aerodynamics*, 31(2-3), pp. 265-281, Dec 1988.
- [50] I. Chand, P. Bhargava, and N. Krishak, "Effect of balconies on ventilation inducing aeromotive force on low-rise buildings," *Building and Environment*, 33(6), pp. 385-396, Nov 1998.
- [51] A. Aflaki, N. Mahyuddin, Z. A.C. Mahmoud, and M. R. Baharum, "A review on natural ventilation applications through building façade components and ventilation openings in tropical climates," *Energy and buildings*, 101, pp.153-162, Aug 2015.
- [52] M. F. Mohamed, D. Prasad, S. King, K. Hirota, "The impact of balconies on wind induced ventilation of single-sided naturally ventilated multi-storey apartment," presented at the PLEA2009. 26th Conference on Passive and Low Energy Architecture, 2009.
- [53] Z.T. Ai, C. Mak, J. Niu, and Z. Li, "The assessment of the performance of balconies using computational fluid dynamics," Building Services Engineering Research and Technology, 32(3), pp.229-243, Aug 2011.
- [54] M. Mohamed, S. King, M. Behnia, D. Prasad, "A study of single-sided ventilation and provision of balconies in the context of high-rise residential buildings. presented at the World Renewable Energy Congress-Sweden, May 8-13, 2011.
- [55] H. Montazeri, and B. Blocken, "CFD simulation of wind-induced pressure coefficients on buildings with and without balconies: validation and sensitivity analysis," Building and Environment, 60, pp. 137-149, Feb 2013.
- [56] H. Montazeri, B. Blocken, W. Janssen, and T. van Hooff, "CFD evaluation of new second-skin facade concept for wind comfort on building balconies: Case study for the Park Tower in Antwerp," Building and Environment, 68, pp. 179-192, Oct 2013.
- [57] S. Omrani, B. Capra, V. Garcia-Hansen, and R. Drogemuller, "Investigation of the effect of balconies on natural ventilation of dwellings in high-rise residential buildings in subtropical climate," Living and Learning: Research for a Better Built Environment: 49th International, pp.1159-1168, 2015.
- [58] S. Omrani, V. Garcia-Hansen, B.R. Capra, and R. Drogemuller, "On the effect of provision of balconies on natural ventilation and thermal comfort in high-rise residential buildings," Building and Environment, 123, pp. 504-516, Oct 2017.
- [59] A. Chan, and T.T. Chow, "Investigation on energy performance and energy payback period of application of balcony for residential apartment in Hong Kong," Energy and buildings, 42(12), pp. 2400-2405, Dec 2010.
- [60] (September 2017). Tehran Province. [online]. Available: https://en.wikipedia.org/wiki/Tehran_Province.
- [61] (2017). Tehran Province Meteorological Administration. [online]. Available:

http://www.tehranmet.ir/Index.aspx?tempname=english&lang=1&su b=0.

- [62] (September , 2017). Office of energy efficiency & renewable energy. [online]. Available: https://www.energy.gov/eere/buildings/downloads/energyplus-0.
- [63] A. Chan, and T.T. Chow, "Investigation on energy performance and energy payback period of application of balcony for residential apartment in Hong Kong," Energy and buildings, 42(12), pp. 2400-2405, Dec 2010.
- [64] Z.T. Ai, C. Mak, J. Niu, and Z. Li, and Q. Zhou, "The effect of balconies on ventilation performance of low-rise buildings," Indoor and built environment, 20(6), pp. 649-660, Dec 2011.

Elahe Mirabi, Department of architecture, Ilam University, Ilam, Iran, 09383476758.

Nazanin Nasrollahi, Department of architecture, Ilam University, Ilam, Iran, 09383476758